nobi

Welcome to Nobi

The Smartest Light in the World for Fall Prevention, Fall Detection & Smart Care

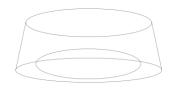


Why are we here?



nobi

Why are we here?







1 year

Internal reporting

Nobi data: no

Nobi intervention: no

Nobi prevention: no

Burlington Memory Care & Oak Harbor Memory Care 31 units & 25 units



4 weeks - June / July 2024

Nobi Learning

Nobi data: yes

Nobi intervention: no

Nobi prevention: no



6 weeks – July / August 2024

Nobi Active

Nobi data: yes

Nobi intervention: yes

Nobi prevention: partial

Benchmark

Results

Why are we here?



falls per 1,000 resident days

Unwitnessed

Average intervention time per fall



Max

Long lie > 30 min on floor per 1,000 resident days



Very long lie > 1h on floor

per 1,000 resident days



34%

NOBI Learning



(· 6)

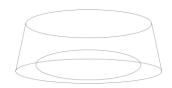


NOBI **Active**

minutes

minutes

Team 'Frontier Senior Living' & 'Nobi'



Yes, we can!



Never again another unwitnessed fall

Nobi supports you to ensure 100% detection of falls



Hyper-Fast Intervention Time

Together, we significantly reduce intervention time following a fall.



Never again another long-lie fall

Together, we ensure no resident is left waiting on the ground for hours.

The Result

100%

peace-of-mind for residents, family & staff

Time Saved

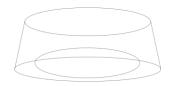
for our busy care staff

Meet Nobi



Nobi

The smartest light in the world





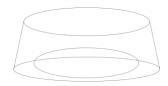






Nobi

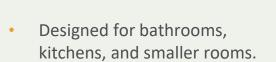
Nobi versus Nobita





- Bedroom & living room
- For high ceilings, we use the Nobi Pendant instead of the Nobi Ceiling.

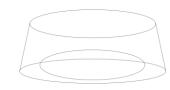
Nobita



 Delivers the same functionality as Nobi.

Nobi

Why Optical Sensors?






Compared to radar, **vision-based AI** is the most reliable technology for fall detection and prevention

Highly accurate
 fall detection
 catches 100% of falls

- Reduces false alarms staff won't get overwhelmed by unnecessary alerts.
- Live support during emergencies During a fall, live (but anonymized) images can be streamed to help quickly assess the situation.
- Fall Prevention Insights
 Analyzing anonymous visuals of previous falls helps caregivers take steps to prevent future falls.



How Nobi works

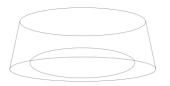
Fall Detection





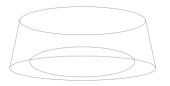
How Nobi works

Fall **Detection**





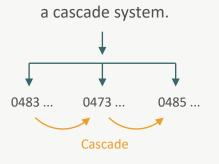
Different alerting channels



Care institutions can choose how Nobi alerts caregivers after a fall or panic button press

In addition to notification on the Nobi Dashboard, the following options are available:





their phones, and according to



Nurse call system

The way a fall is reported depends on the respective nurse call system.



App

After a fall, employees also receive a push notification in the Nobi app. Notifications are sent simultaneously to all contacts.





E-mail

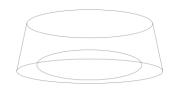
After a fall, employees also receive an e-mail.
E-mails are sent simultaneously to all contacts.



Mandatory choice

Optional choice

Did you know?



2. Nobi also detects slow falls

Nobi also registers slow falls as it is **not** a motion detection device

So, unlike a smartwatch, the falling speed doesn't matter





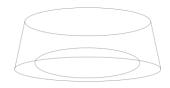
How Nobi works

Fall Prevention





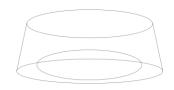
Fall **Prevention**





How Nobi Fall Prevention works

1. Automated Night Light



When waking up during the night, good lighting is key in fall prevention



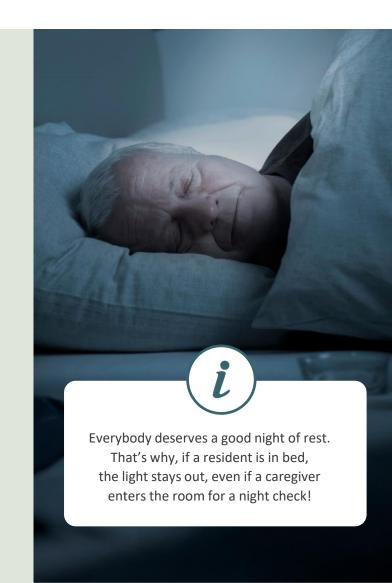




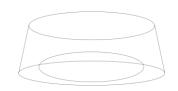
Reduce disorientation

Less intrusive check-ins

Configurable per resident



2. Monitoring functions



When your resident is in a position with a high fall risk, Nobi notifies caregivers so they can proactively help

These monitoring functions are available:



Resident is sitting on the bed (for xx minutes)



Resident is out of bed (for xx minutes)



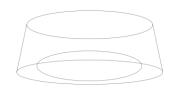
Resident is in bathroom (for xx minutes)



No person detected



2. Monitoring functions



Monitoring features can be customized for each resident

depending on their situation, medical condition

You can also configure:

When you want to monitor your resident

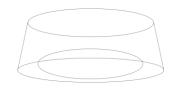
(nighttime, after 4PM, ...)

After how long you want to receive an alert

(2 minutes, 15 minutes, half an hour)

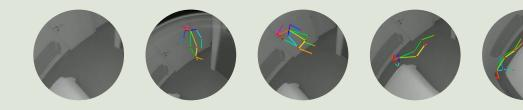



3. Fall analysis



Understanding the cause of a fall helps to prevent future falls

Nobi provides in-depth insights into falls by capturing the resident's behavior 15 seconds before and 15 seconds after the incident. With accompanying visuals and video, Nobi offers even more detailed context to better understand each fall.





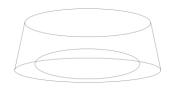
How Nobi works

Smart Care





Smart Care

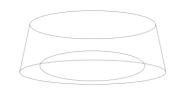


Smarter care and more dignified lives

Nobi's feature of delivering insights help you to provide more individualized care and, in some cases, even to identify health issues at an early stage.



1. Live Check: dashboard



In Nobi's dashboard care staff can check the actual situation in each room, 24/7


With the resident's consent, you see:

Actual behavior


Anonymized stick figure on a fictional background

Non-intrusive check-ins
For example, when
residents are sleeping

More dignified living



2. Night reports



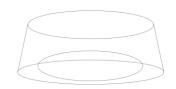
Insights into in-bed and out-of-bed behavior



When caregivers notice a resident gets up three or four times each night and already is in bed at 7 PM, they can evaluate this behavior with the care team and search for solutions.



3. Fall analysis reports



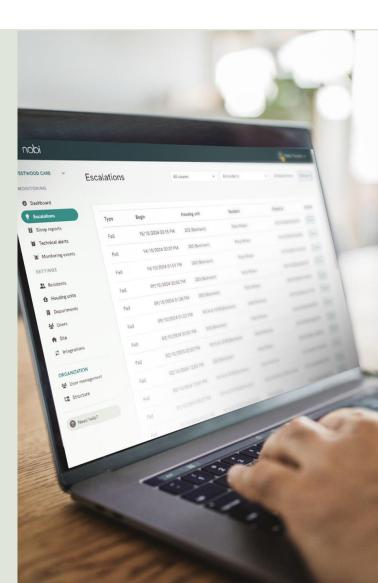
This report shows you an overview of the number of fall incidents.

REAL-LIFE SCENARIO - EXAMPLE

Care staff observed a significant number of falls occurring around 6 PM, coinciding with residents preparing for dinner.


After numerous slipping accidents, it seems that at 6pm it is dark in that part of the hallway. Extra light needs to be provided.

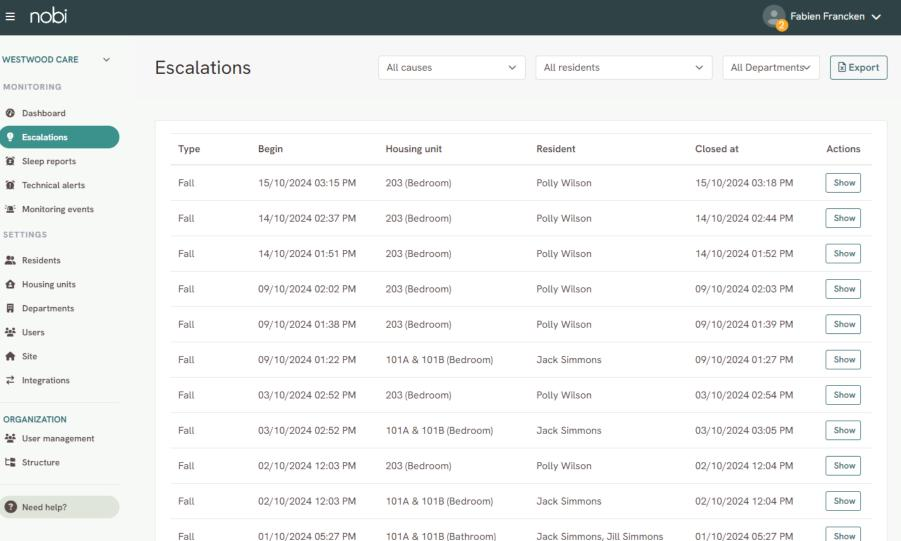
You can use this report over the next six months to assess whether there has been a reduction in falls.

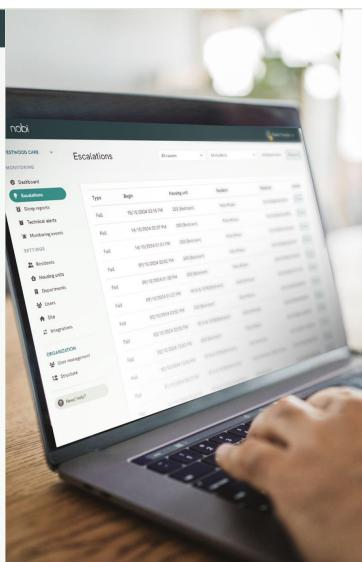


How Nobi Smart Care works

3. Fall analysis reports







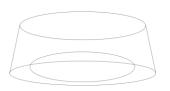
100% Privacy



for for Residents & Care Staff



1. No fall, no images sent to the cloud



Nobi chose for a strong Nvidia AI processor

that is located within the light itself

The big advantage

Interpretation of images happens locally:

No need to send images to the cloud for AI analysis.

No internet dependency:

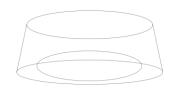
When linked with local call systems.

No need for additional cabling:

Every light is processing its own data.



2. Residents are 100% in charge



Before Nobi's smart features are activated, residents or their representatives choose what images can be viewed by care staff to gain more insights into the type of help needed after a fall and what caused the fall.

This way, Nobi helps care workers provide the right help after a fall and prevent future falls

Privacy options




Full image



Anonymized stick figure



No image



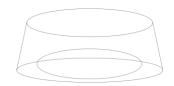
What else is Nobi?



nobi

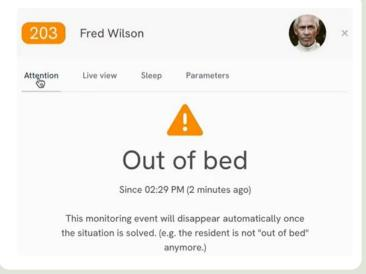
Nobi differentiators

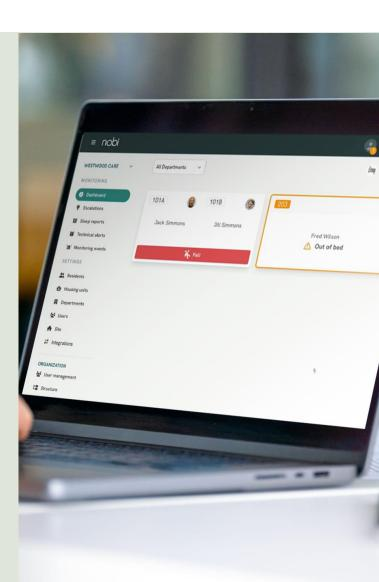
Meet the Nobi Dashboard



Displays residents requiring attention for caregivers at a glance: open escalation after a fall, monitoring event, a technical notification, ...

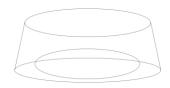






Nobi differentiators

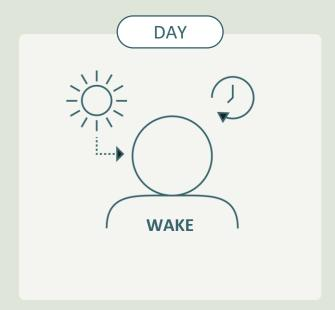
Circadian rhythm



And then, there is also ... light

By following the natural body rhythm,
Nobi's lighting plays a crucial role in the lives and well-being of residents.

Both brightness and color temperature adjust seamlessly to the time of day.







What's next?



Nobi Onboarding Process



Welcome to Nobi

For a smooth implementation process, we go over the agreements made between you and the Nobi salesperson.

> Administrator, Maintenance Director

> > Online, 0.5h





Site walk

During a tour through the building, we will review together what is needed for a smooth installation.

Administrator, Maintenance Director, IT

At client, 1h

Getting to know Nobi

We introduce Nobi and her features to your entire project team.

Administrator, Maintenance Director. Nurse Leadership, IT

Online, 2h





Prepare the installation

Nobi briefly summarizes what it takes to smoothly install the smart lights.

Maintenance Director

Online, 0.5h





Shipping

Installation **Nobi lights**

Maintenance Director, IT

Configuration meeting

Together we go over the possibilities in configuring the smart lights.

> Administrator, Maintenance Director, Nurse Leadership, IT

> > At client. 2h







Prepare fall detection training

Together we will discuss how to best tailor the fall detection training to your team.

Administrator

Online, 0.5h

Fall detection training

The team learns how to use Nobi's fall detection.

Nurse Leadership, Care Staff. Non-Care Staff

At client, 1 day



9

10



Ready for launch?

Together, we review whether you are ready for Nobi to go live.

Administrator

Online, 0.5h

Nobi goes live

Congratulations! are going in use today.

11

Nobi's smart lights

Smart care training

Now that you've mastered fall detection, we'll introduce you to our other features for smart, future-proof care. Think of fall prevention, sleep analysis or night vigilance.

Administrator

Online meeting



13




12

Follow-up

For the first two weeks, we will keep a close eye on your lights and make adjustments as needed.

Administrator

Online, 2 weeks



Thanks

and take care

